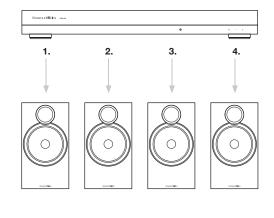
Bowers & Wilkins

CDA-4D

Each CDA DSP amplifier is loaded with Bowers & Wilkins speaker presets. In the Product Configuration Page, you can choose a different mode, which will determine the type of Bowers & Wilkins product available for selection.

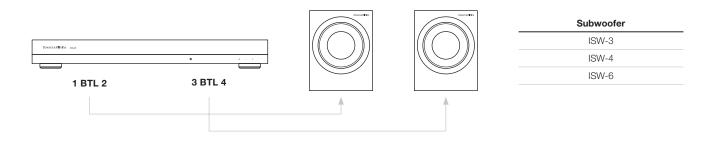


${\it Speaker \ Mode - Four \ channels \ driving \ four \ speakers \ in \ stereo \ or \ mono.}$



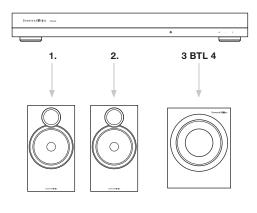
CI300	CI600	C1700	CI800	Outdoor / Marine
CCM362	CCM632	CCM7.3 S2	CCM8.5D	AM-1
CCM382	CCM662	CCM7.5 S2	CWM8.3D	Marine 6
CWM362	CCM663	CWM7.2 S2	CWM8.5D	Marine 8
	CCM663 RD	CWM7.3 S2		
	CCM663 SR	CWM7.5 S2		
	CCM664			
	CCM664 SR			
	CCM665			
	CCM682			
	CCM683			
	CCM684			
	CWM652			
	CWM663			
	CWM664			

Subwoofer / Bridge Tied Load Mode — When more power is required, two channels can be bridged into one.



MODE OF USE

Mode of Use: 2.1 System - 2.1 system will allow users to drive two speakers in stereo or mono and bridge the other two channels for more power.



CI300	CI600	CI700	CI800	Subwoofer
CCM362	CCM632	CCM7.3 S2	CCM8.5D	ISW-3
CCM382	CCM662	CCM7.5 S2	CWM8.3D	ISW-4
CWM362	CCM663	CWM7.2 S2	CWM8.5D	ISW-6
	CCM663 RD	CWM7.3 S2		
	CCM663 SR	CWM7.5 S2		
	CCM664			
	CCM664 SR			
	CCM665			
	CCM682			
	CCM683			
	CCM684			
	CWM652			
	CWM663			
	CWM664			